



As of December 31, 2016

MNS / MNS.U www.reserves.mint.ca

ETR Snapshot

| Issue date | November 5, 2012 |
|-------------------------------|------------------|
| Exchange | TSX |
| Ticker Symbols | MNS/ MNS.U |
| CUSIP | 779921113 |
| Service fee | 45 bps (0.45%) |
| RRSP Eligible | Yes |
| ETRs outstanding | 4,502,708 |
| Total Ounces of Silver | 2,737,853 |
| Per ETR Entitlement to Silver | 0.60804585 oz |
| NAV MNS ¹ | \$13.26 |
| ETR Price MNS | \$12.91 |
| Volume ² | 5,800 |

- Custodianship by the Royal Canadian Mint
- Eligible for all registered plan accounts in Canada
- Low service fee of 45 bps (0.45%)
- Monthly silver and cash redemption rights
- Listed in both CAD and USD on the TSX



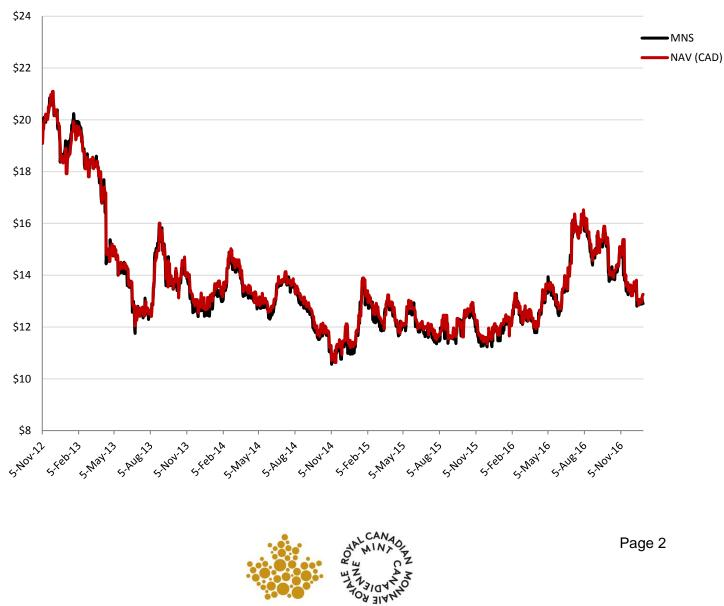
The Program provides an exchange-traded investment vehicle that tracks the price of silver less a service fee of 0.45% per annum, this fee has never varied.

ETR holders are entitled to redeem their ETRs for silver or cash on a monthly basis.

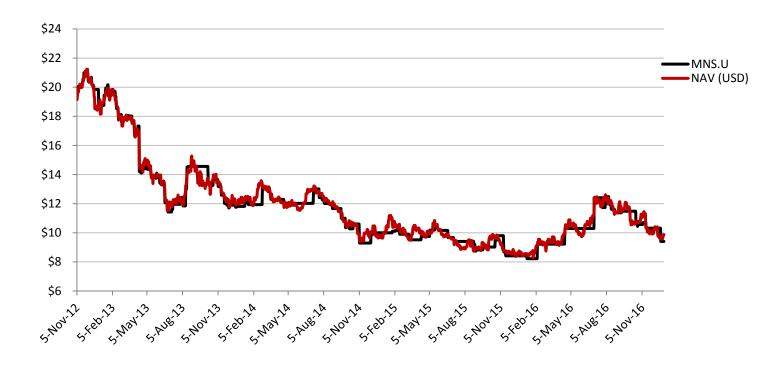
Performance

| Percentage | | | | | |
|--------------------------|-------|--------|--------|------|--------|
| Gain/(Loss) ³ | 1 Mo | 3 Mo | 6 Mo | 1 Yr | RSL⁴ |
| MNS | 2.7 | (15.3) | (12.7) | 11.5 | (35.5) |
| MNS.U | (3.7) | (17.3) | (15.8) | 14.4 | (52.2) |

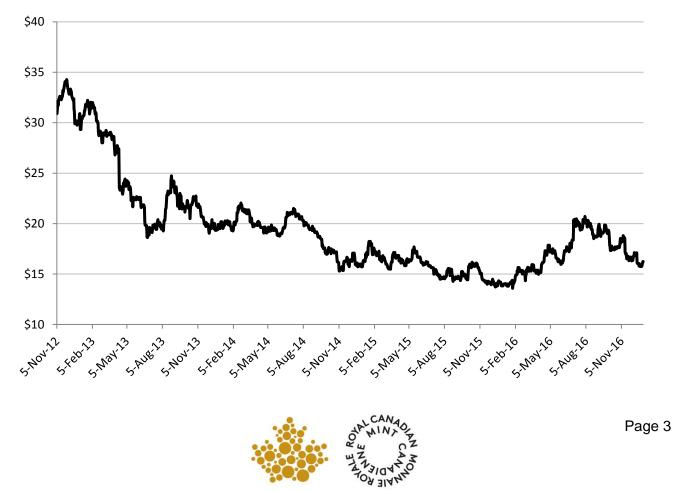
MNS vs. Net Asset Value (CAD)



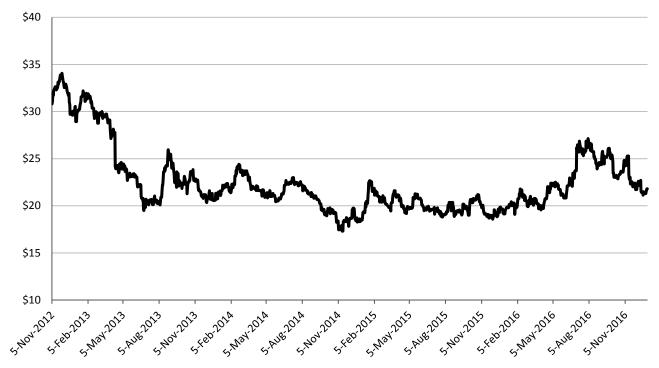
MNS.U vs. Net Asset Value (USD)



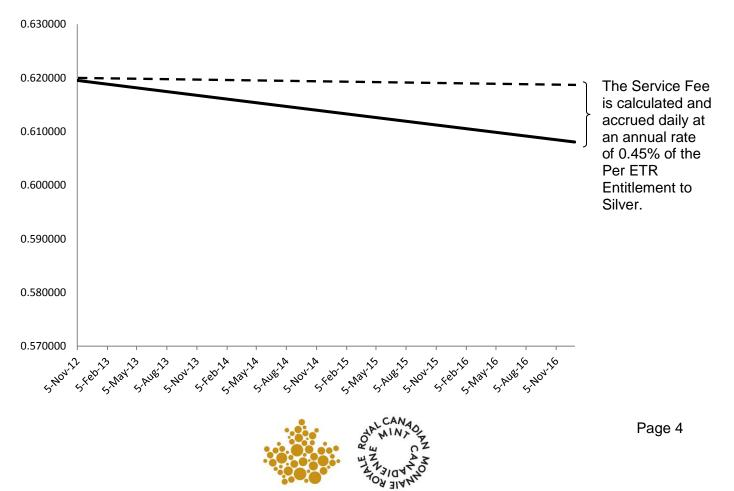
Silver London Fix (USD)



Silver London Fix (CAD)



Per ETR Entitlement to Silver (oz)



Recent Events

- Portfolio Management Association of Canada Conference, Hilton Toronto, Toronto, ON, November 15, 2016
- Vancouver Resource Investment Conference, Vancouver Convention Centre West, Vancouver, BC, January 22-23, 2017

Upcoming Events

 Prospectors and Developers Association of Canada (PDAC) conference, Booth #3032, Investors Exchange hall, Toronto, ON, March 5-8, 2017



320 Sussex Drive Ottawa, ON K1A 0G8 Toll Free: 1-866-677-1477 Website: www.reserves.mint.ca

Important additional details about the ETRs are available on the Canadian Silver Reserves website at www.reserves.mint.ca. This communication is provided for information purposes only. Nothing in this communication constitutes an offer to sell or solicitation to purchase ETRs in any jurisdiction. This communication is not intended to constitute investment, financial, legal, tax or accounting advice and you should not rely on the information in this communication for such advice. ETR holders have no recourse to the Mint or the Government of Canada for any loss on their investment; prospective investors should consider carefully the factors set out in the amended and restated Information Statement dated October 29, 2012 (the Information Statement) under "Risk Factors" before deciding to purchase ETRs. The information contained in this communication is current as of the date set out herein and the Information Statement is current as of the date set out therein.

- 1. Net Asset Value (NAV) based on December 30, 2016 LBMA Silver price and Bank of Canada closing rate.
- 2. Consolidated average daily volume for MNS and MNS.U from January 1, 2016 to December 31, 2016.
- 3. Returns based on TSX last traded price. MNS.U calculated using the mid-point between the TSX bid and ask prior to market close on December 30, 2016, November 30, 2016, September 30, 2016, June 30, 2016 and December 31, 2015 as no trades occurred on those dates.
- 4. Return since launch (IPO on November 5, 2012).

